

Cosmo Collection HALLEY

(**J85**) 59" x 32" x 27"

APPROX. OPERATING GALLONS: 61 AIR INJECTORS: 28

GENERAL

- High-gloss, High-impact, UV-resistant acrylic will not dull or fade
- Leveling feet
- Integrated linear waste & overflow (standard chrome)
 - -White available

SYSTEM

- Seamless air injectors around tub perimeter
- Highly variable speed blower motor with 600 watt heater:
 115 Volt 10 Amps 1 HP
- Blower must be remote mounted at installation
- Electronic keypad control with variable speeds and 3 settings - Pulse, Wave, or Continuous

COLORS AVAILABLE

White



Sold separately. Not required for tub install

COSMO ABOVE FLOOR DRAIN KIT

- Freestanding tub rough-in
- Install before tile
- Designed to be installed in a 8" to 10" joist space
- Can be installed with waterproof membrane



FOR INFORMATION OR TO PLACE AN ORDER CALL 1.800.288.7771



TECHNICAL SPECIFICATIONS

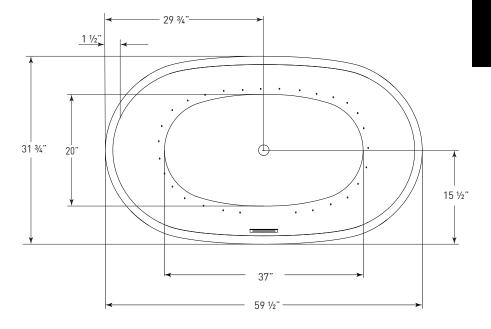
HALLEY *J85* 59" x 32" x 27" OVAL AIR

ELECTRICAL SPECIFICATIONS

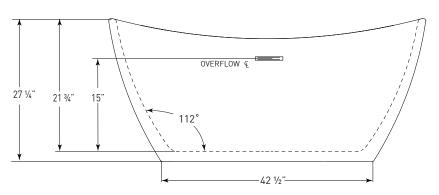
Required Electrical Service 110/115 Volts Standard Air 20 amp GFI Each blower must be protected by a dedicated GFI breaker (refer to local codes). Cannot be more than 15 ft from the tub.

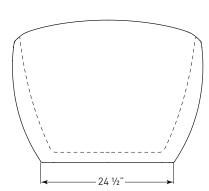
CODES/STANDARDS APPLICABLE

Specific model meets or exceeds the requirements for the following standards: ANSI, ASME



BLOWER MUST BE REMOTE MOUNTED







JETTACORP.COM

INSTALLATION: Measure tub before installing.

Dimensional variance on drawings my be +/- 1/2 inch and are subject to change without notice

© 2019 Jetta Corporation. All rights reserved.

Specifications are subject to change without notice.

REV 04/2021