

LET THERE BE**DESIGN.**

FEATURES

- Premium 304 Grade Stainless Steel
- Solid Mount Construction
- Concealed Installation Hardware
- Solid End Cap provided for side opposite to the door for a seamless look



Offset Door Handle

COLLECTION PENINSULAR

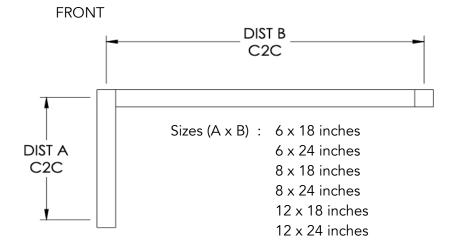
OFFSET DOOR HANDLE

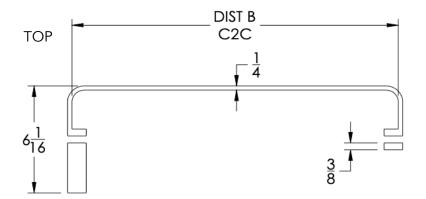
OTTOET BOOK TIME TOLL				
Model		Product	Finishes Available	
PSL-OSD <u>XX-XX-GR</u> Off		fset Door Handle	Multiple finishes available. Over 23 finishes to choose from.	
FINISHES	Polished (-P)	Antique Copper (-ACOP)	Polished Gold (-PGLD)	
	Brushed (-B)	Polished Brass (-PBRS)	Brushed Copper (-BCOP)	
	Brushed Gold (-BGLD)	Matte White (-WHT)	Brushed Rose Gold (-BRGD)	
	Matte Black (-BLK)	Brushed Modern Bronze (-BMBRZ)	Brushed Black (-BRBLK)	
	Oil Rubbed Bronze (-ORB)	Glossy White (-GWHT)	Polished Black (-PBLK)	
	Brushed Brass (-BBRS)	Polished Rose Gold (-PRGD)	Antique Nickel (-ANKL)	
	Brushed Bronze (-BBRZ)	Unlacquered Brass (-UBRS)	Black Nickel (-NKBL)	
	Antique Brass (-ABRS)	Polished Nickel (-PNKL)		

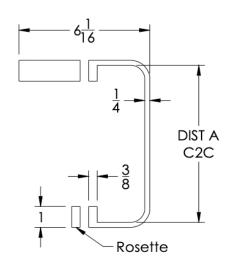


C2C 'A'	C2C 'B'	Model
6"	18"	PSL-OSD6X18-GR
6"	24"	PSL-OSD6X24-GR
8"	18"	PSL-OSD8X18-GR
8"	24"	PSL-OSD8X24-GR
12"	18"	PSL-OSD12X18-GR
12"	24"	PSL-OSD12X24-GR

SIDE







Installation Notes: Center to center hole drilling dimension are same as mentioned in column. <u>Diameter of glass hole for installation is 1/2"</u>. Standard hardware supplied can accommodate glass thicknesses 1/4" to 1/2". Please contact us for custom hardware in case glass thickness exceeds 1/2".

NOTE: Dimensions in inches. Dimensions subject to change without notice.